

Self-Propelled Articulating Booms

Z^{-45/25} & Z-45/25J DC/Bi-Energy

Specifications

Models	Z-45/25 DC & Bi		Z-45/25J DC	& Bi
Measurements	Metric	US	Metric	US
Working height maximum*	15.87 m	51 ft 6 in	15.94 m	51 ft 9 in
Platform height maximum	13.87 m	45 ft 6 in	13.94 m	45 ft 9 in
Horizontal reach maximum	7.62 m	25 ft	7.65 m	25 ft 1 in
Up and over clearance maximum	7.04 m	23 ft 1 in	7.04 m	23 ft 1 in
▲ Platform length	0.76 m	2 ft 6 in	0.76 m	2 ft 6 in
A Platform width	1.83 m	6 ft	1.83 m	6 ft
A Height - stowed	2.00 m	6 ft 7 in	2.00 m	6 ft 7 in
▲ Length - stowed	5.56 m	18 ft 3 in	6.83 m	22 ft 5 in
▲Width	1.79 m	5 ft 10.3 in	1.79 m	5 ft 10.3 in
▲ Wheelbase	2.03 m	6 ft 8 in	2.03 m	6 ft 8 in
▲ Ground clearance - center	0.24 m	9.5 in	0.24 m	9.5 in

Productivity

Lift capacity	227 kg	500 lbs	227 kg	500 lbs
Platform rotation	180°	180°	160°	160°
Vertical jib rotation			135°	135°
Turntable rotation	355° non-continuous		355° non-c	ontinuous
Turntable tailswing	zero	zero	zero	zero
Drive speed - stowed	4.8 km/h	3.0 mph	4.8 km/h	3.0 mph
Drive speed - raised**	1.0 km/h	0.61 mph	1.0 km/h	0.61 mph
Gradeability - stowed***	30%	30%	30%	30%
Turning radius - inside	1.83 m	6 ft	1.83 m	6 ft
Turning radius - outside	4.27 m	14 ft	4.27 m	14 ft
Controls	24V DC proportional		24V DC pro	portional
Tyres	23 x 37 cm	9 x 14.5 in	23 x 37 cm	9 x 14.5 in

Power

Power source - DC Power source - Bi-Energy	48V DC (eight 6 V batteries, 350 Ah capacity) 48V DC (eight 6 V batteries, 350 Ah capacity) with Tier IV Kubota 9.9 kW (13.3 hp) diesel driven alternator				
Auxiliary power unit	24V DC		24V DC		
Hydraulic tank capacity	30.3 L	8 gal	30.3 L	8 gal	
Fuel tank capacity- Bi-Energy	34.1 L	9 gal	34.1 L	9 gal	

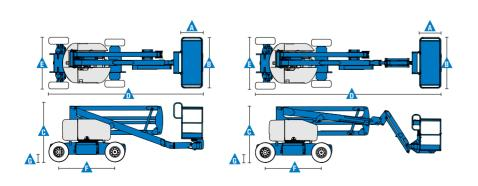
Sound & Vibration Levels

Sound pressure level (ground workstatio	n) 70 dBA (DC)	78 dBA (BI)	70 dBA (DC)	78 dBA (BI)
Sound pressure level (platform workstati	on) 70 dBA (DC)	76 dBA (BI)	70 dBA (DC)	76 dBA (BI)
Vibration	<2.5 m/s ²	<8 ft 2 in/s ²	<2.5 m/s ²	<8 ft 2 in/s ²

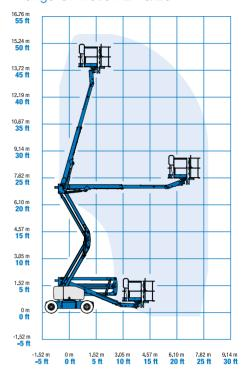
Weight****

CE DC foam filled tyres	6,963 kg	15,350 lbs	7,394 kg	16,300	
CE Bi-Energy foam filled tyres	7,190 kg	15,850 lbs	7,620 kg	16,800	

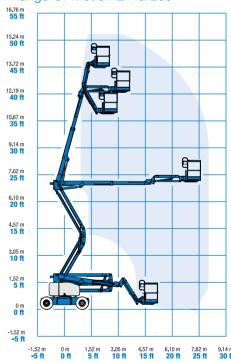
Standards Compliance EU Directives: 2006/42/EC - Machinery (harmonized standard EN280:2013); 2004/108/EC (EMC); 2006/95/EC (LVD); 2000/14/EC (Outdoor Noise)



Range Of Motion Z-45/25



Range Of Motion Z-45/25J



^{*} The metric equivalent of working height adds 2 m to

platform height. U.S. adds 6 ft to platform height.

In lift mode (platform raised), the machine is designed to operate on firm, level surfaces only.

Gradeability applies to driving on slopes. See

operator's manual for details regarding slope ratings. Weight will vary depending on options and/or country standards.



Self-Propelled Articulating Booms

Z^{-45/25} & Z-45/25J DC/Bi-Energy

Features

Standard Features

Measurements

Z-45/25

- 15.87 m (51 ft 6 in) working height
- 7.62 m (25 ft) horizontal reach
- 7.04 m (23 ft 1 in) up and over clearance
- Up to 227 kg (500 lbs) lift capacity

Z-45/25J

- 15.94 m (51 ft 9 in) working height
- 7.65 m (25 ft 1 in) horizontal reach
- 7.04 m (23 ft 1 in) up and over clearance
- Up to 227 kg (500 lbs) lift capacity

Productivity

- Self-levelling platform
- Hydraulic platform rotation
- Proportional joystick controls
- Thumb rocker steer
- Drive enable
- AC power to platform
- Horn
- Hour meter
- Tilt alarm
- Descent & travel alarms
- Flashing beacon
- 355° non-continuous turntable rotation
- Zero tailswing
- · Certified load sensor

Power

- 48V deep cycle battery pack
- 24V DC auxiliary power
- On board alternator powered by Tier IV Kubota 9.9 kW (13.3 hp) engine (Bi-energy model only)
- Universal 30A battery smart charger
- · Battery charge indicator
- Low battery voltage interrupt

Easily Configured To Meet Your Needs

Platform Options

- Steel 1.83 m (6 ft) (standard)
- Steel 1.17 m (3 ft 10 in) (option)
- Steel 1.83 m (6 ft) tri-entry (option)

Jib Options

- Non-jib
- Articulating 1.52 m (5 ft) jib boom

• 48V DC (eight 6V 350 Ah batteries)

Drive

• 2 x 4

Tyre Options

- Industrial foam-filled (standard)
- Industrial non-marking foam-filled



Options & Accessories

Productivity

- Platform top auxiliary rail
- Air line to platform
- Power to platform (incl. plug, socket and ground fault interrupt leakage on request)
- Work lights package (2 on chassis, 2 on platform)
- Biodegradable hydraulic oil (1)
- Hostile environment kit (1): cylinder bellows, boom wiper seals and platform control box covers
- Aircraft protection kit (1,3): platform foam padding and padded disable system (available on Jib models only)
- Tilt cut-out option
- Track & Trace (4) (GPS unit providing machine location & operating information)
- Lockable platform control box cover
- Tool Tray
- Operator Protective Structure
- Operator Protective Alarm

Power

- AGM maintenance-free batteries (1)
- Diesel catalytic muffler (1) (Bi-Energy
- Low temperature cut-out module
- Engine heater option (Bi-Energy only)
- Refinery kit with spark arrestor and electric or mechanical Chalwyn valve (Bi-Energy only)





Access Platform Sales

Leewood Business Park, Upton, Huntingdon, Cambridgeshire PE28 5YQ, United Kingdom. Tel: 0845 108 4000 Fax: 01480 891162 Email: sales@iapsgroup.com www.iapsgroup.com

Worldwide Manufacturing And Distribution

Australia - Brazil - Caribbean - Central America - China - France - Germany - Italy - Japan - Korea - Mexico - Russia - Southeast Asia - Spain - Sweden - United Arab Emirates - United Kingdom - United States

⁽¹⁾ Factory-fit option only

⁽²⁾ Not available on tri-entry platforms
(3) Reduces platform load capacity to 440 lbs (4) Includes a first 2 years subscription